









Dept: Unassigned



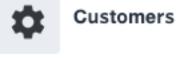


PLAN ACTIVE
Budget\_1









**Bookings** 

Revenue

COGS

Staffing

OpEx

Other

Assets

Liabilities

Equity

Custom

Assumptions

**Drivers** 

COGS ⊕ ∨ ... 🔟 🗀 🖸

Account	Department	Jan-18	Feb-18	Mar-18	Apr-18	May-18	Jun-18	Jul-18	Aug-18	Sep-18	Oct-18	Nov
Revenue	Unassigned	-	-	-	-	-	\$ 214,603	\$ 224,495	\$ 234,386	\$ 255,907 \$	277,429	\$
Sales	Unassigned	-	-	-	-	-	\$ 234,138	\$ 244,030	\$ 253,921	\$ 273,941 \$	295,463	\$
Other Revenue	Unassigned	-	-	-	-	-	\$ -19,534	\$ -19,534	\$ -19,534	\$ -18,034 \$	-18,034	\$
Interest Income	Unassigned	-	-	-	-	-	-	-	-	-	-	
Unmapped	Unassigned	-	-	-	-	-	-	-	-	-	-	
COGS	Unassigned	-	-	-	-	-	\$ 1,234	-	-	-	-	
Cost of Goods Sold	Unassigned	-	-	-	-	-	\$ 1,234	-	-	-	-	
Gross Margin \$	Unassigned	-	-	-	-	-	\$ 213,369	\$ 224,495	\$ 234,386	\$ 255,907 \$	277,429	\$
Gross Margin %	Unassigned	-	-	-	-	-	99%	100%	100%	100%	100%	











Plan Share Management

Dept: Unassigned

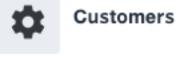




PLAN ACTIVE
Budget\_1







**Bookings** 

Revenue

COGS

Staffing

OpEx

Other

Assets

Liabilities

Equity

Custom

Assumptions

**Drivers** 

COGS ⊕ ∨ ... 🔟 🗀 🖸

Account	Department	Jan-18	Feb-18	Mar-18	Apr-18	May-18	Jun-18	Jul-18	Aug-18	Sep-18	Oct-18	Nov
Revenue	Unassigned	-	-	-	-	-	\$ 214,603	\$ 224,495	\$ 234,386	\$ 255,907	\$ 277,429	\$
Sales	Unassigned	-	-	-	-	-	\$ 234,138	\$ 244,030	\$ 253,921	\$ 273,941	\$ 295,463	\$
Other Revenue	Unassigned	-	-	-	-	-	\$ -19,534	\$ -19,534	\$ -19,534	\$ -18,034	\$ -18,034	\$
Interest Income	Unassigned	-	-	-	-	-	-	-	-	-	-	
Unmapped	Unassigned	-	-	-	-	-	-	-	-	-	-	
COGS	Unassigned	-	-	-	-	-	\$ 1,234	-	-	-	-	
Cost of Goods Sold	Unassigned	-	-	-	-	-	\$ 1,234	-	-	-	-	
Gross Margin \$	Unassigned	-	-	-	-	-	\$ 213,369	\$ 224,495	\$ 234,386	\$ 255,907	\$ 277,429	\$
Gross Margin %	Unassigned	-	-	-	-	-	99%	100%	100%	100%	100%	















PLAN ACTIVE
Budget\_1







Customers

**Bookings** 

Revenue

COGS

Staffing

OpEx

Other

Assets

Liabilities

Equity

Custom

Assumptions

Drivers

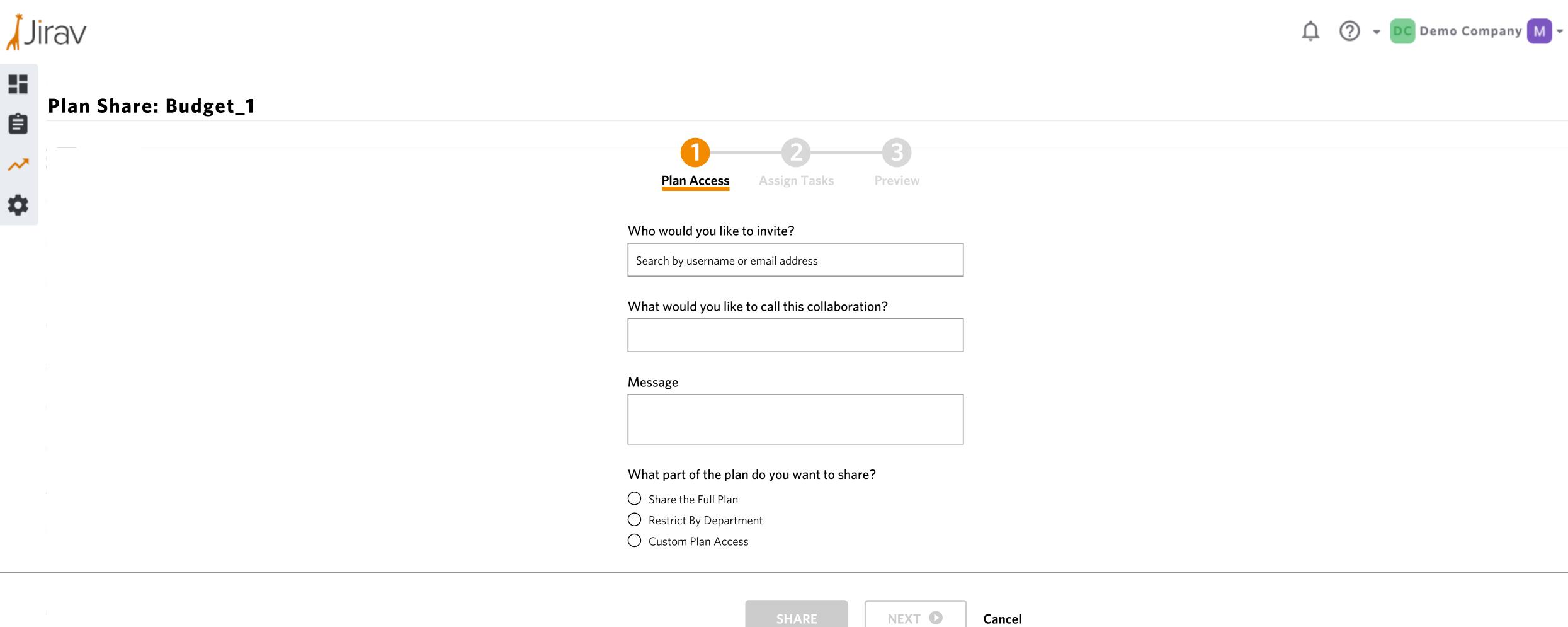
**New Feature** 

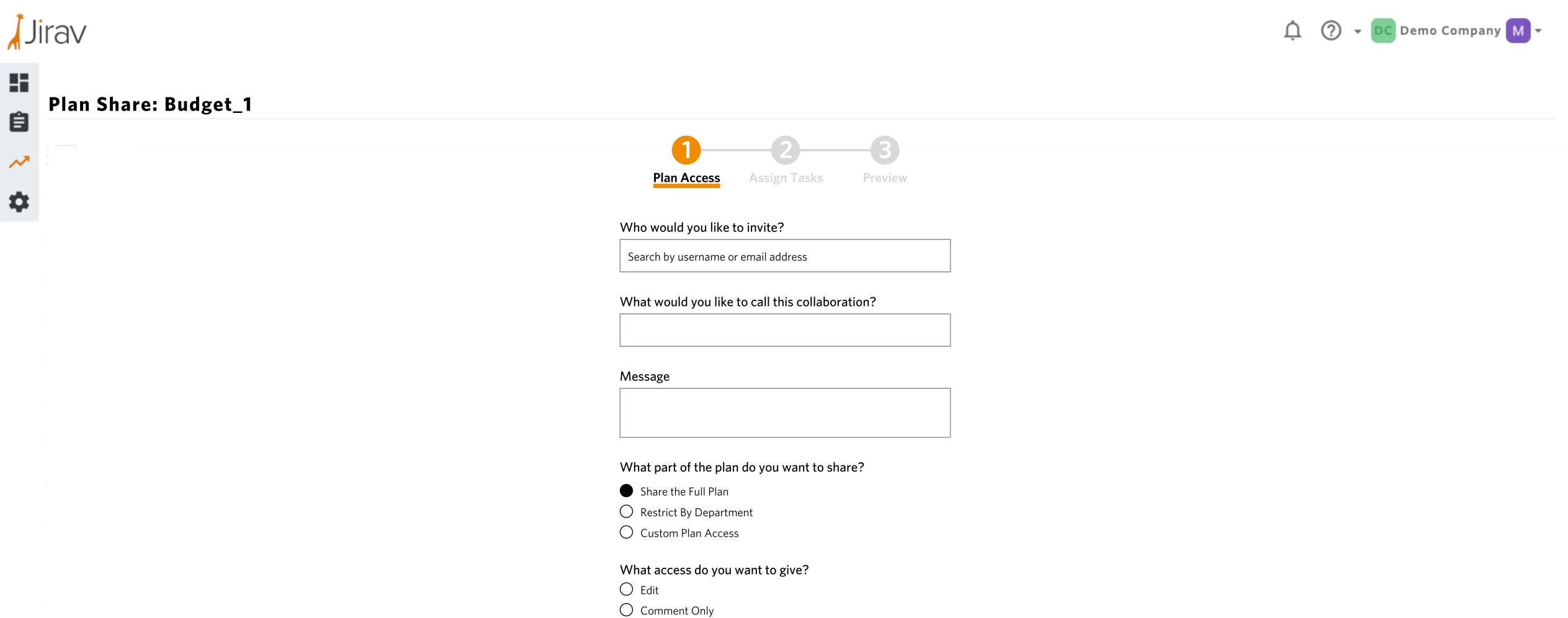
Share your plans and collaborate with others by granting editorial access and assigning tasks to streamline your workflow

Got It

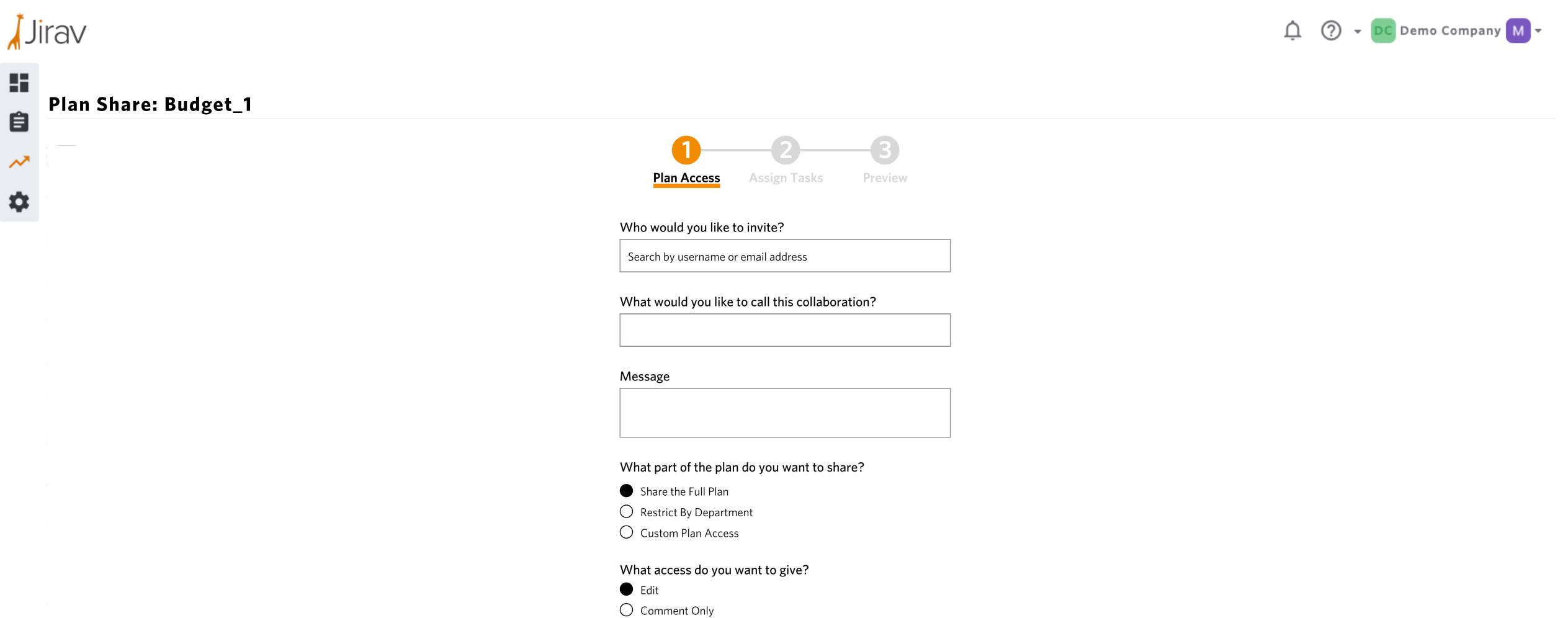
COGS ⊕ ∨ ... <u>II</u> □ □

Account	Department	Jan-18	Feb-18	Mar-18	Apr-18	May-18	Jun-18	Jul-18	Aug-18	Sep-18	Oct-18	No
evenue	Unassigned	-	-	-	-	- 5	214,603	\$ 224,495	\$ 234,386	\$ 255,907	\$ 277,429	\$
Sales	Unassigned	-	-	-	-	- 9	234,138	\$ 244,030	\$ 253,921	\$ 273,941	\$ 295,463	\$
Other Revenue	Unassigned	-	-	-	-	- 5	-19,534	\$ -19,534	\$ -19,534	\$ -18,034	\$ -18,034	\$
Interest Income	Unassigned	-	-	-	-	-	-	-	-	-	-	
Unmapped	Unassigned	-	-	-	-	-	-	-	-	-	-	
OGS	Unassigned	-	-	-	-	- 5	1,234	-	-	-	-	
Cost of Goods Sold	Unassigned	-	-	-	-	- :	\$ 1,234	-	-	-	-	
ross Margin \$	Unassigned	-	-	-	-	- 5	213,369	\$ 224,495	\$ 234,386	\$ 255,907	\$ 277,429	\$
ross Margin %	Unassigned	-	-	-	-	-	99%	100%	100%	100%	100%	





NEXT **O** 



NEXT D





Plan Share: Budget\_1



If you Cancel you will lose your changes, do you want to proceed?

No

Yes

X

What would you like to call this collaboration?

Message

What part of the plan do you want to share?

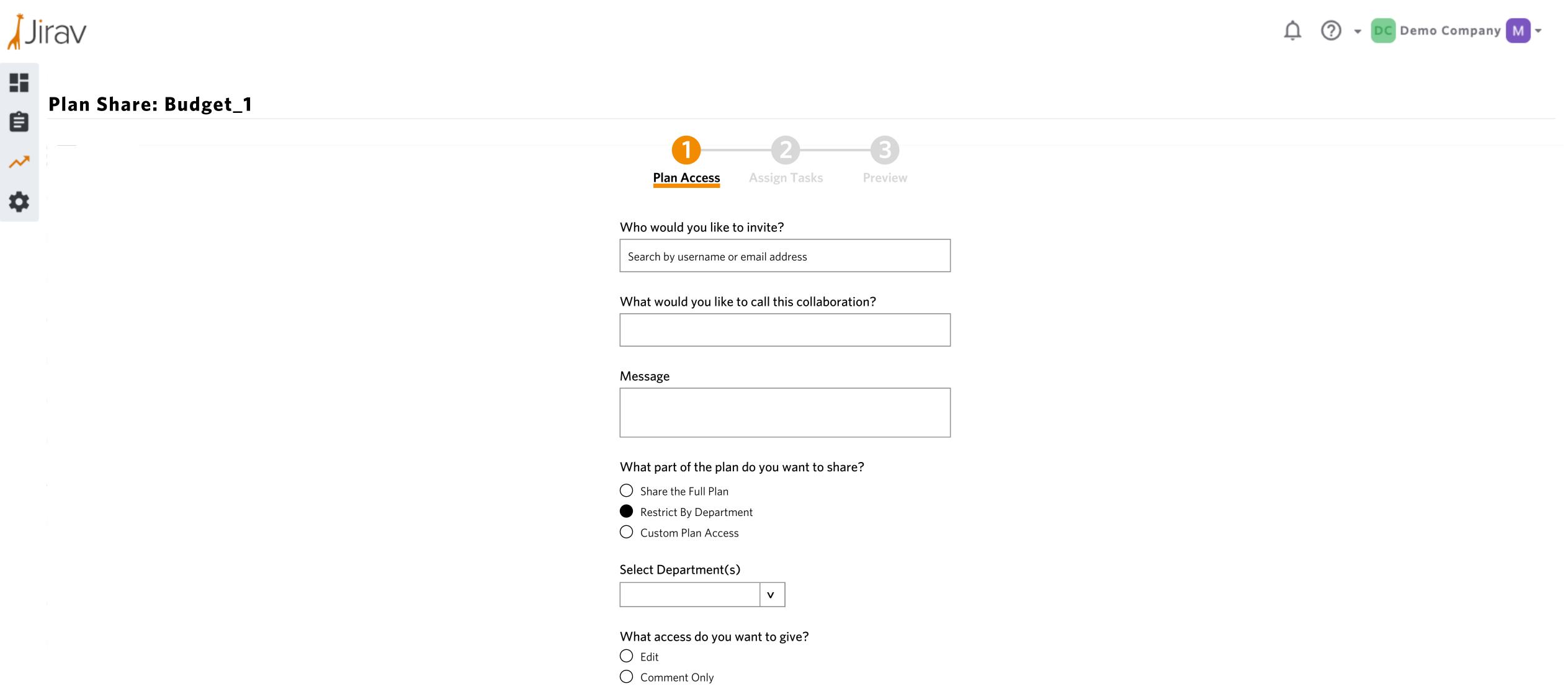
- Share the Full Plan
- Restrict By Department
- O Custom Plan Access

What access do you want to give?

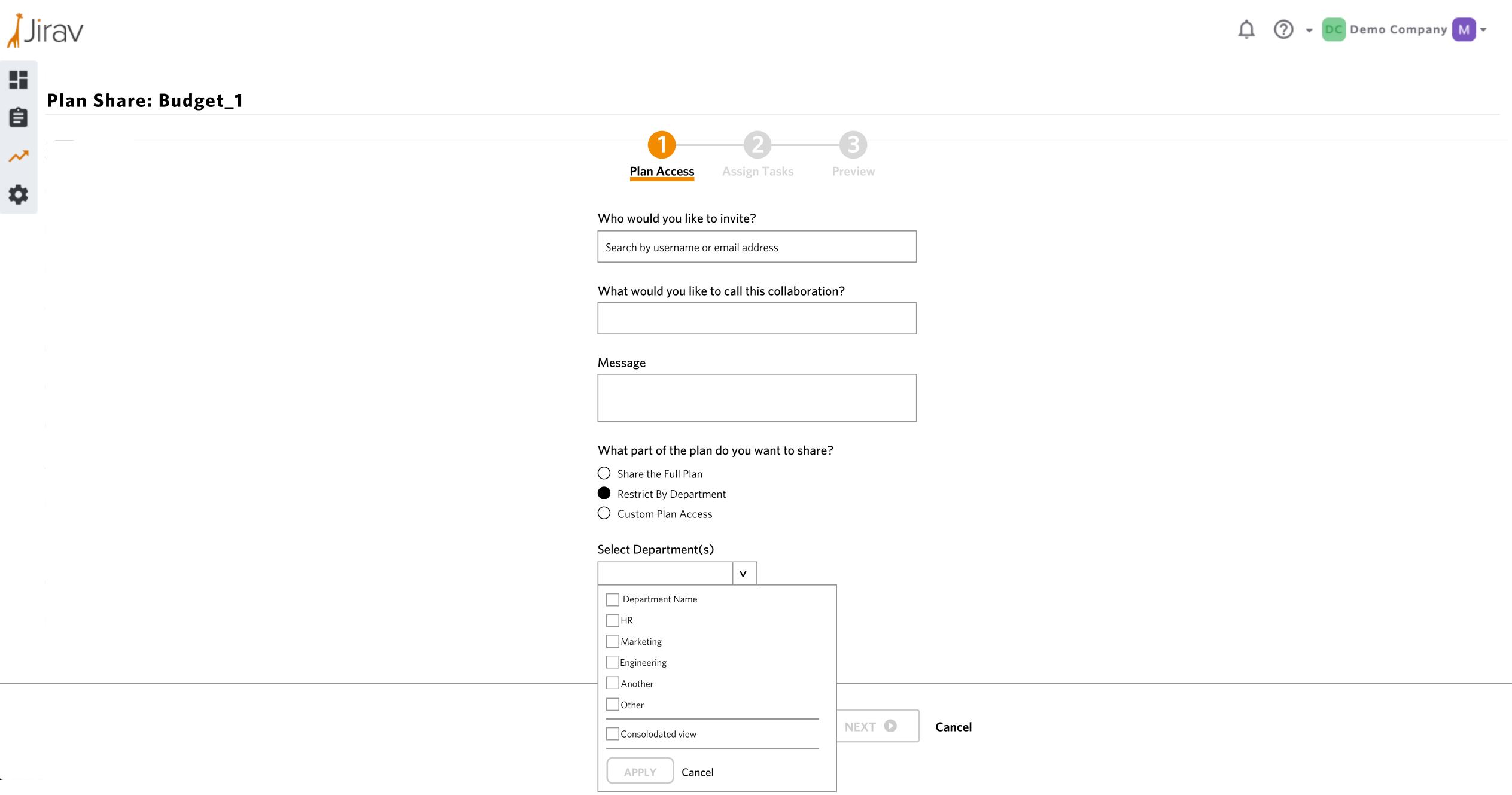
- Edit
- O Comment Only

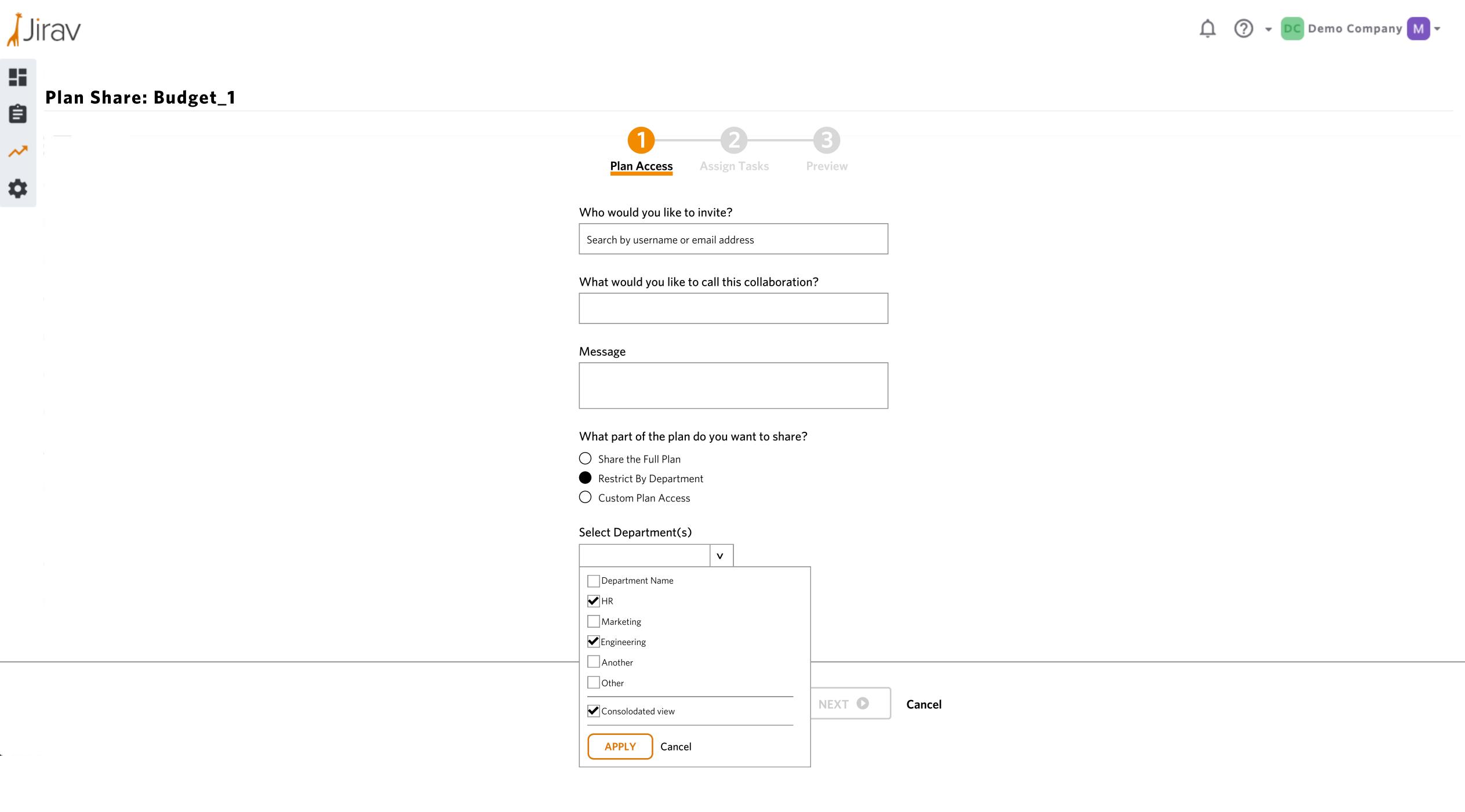
SHARE

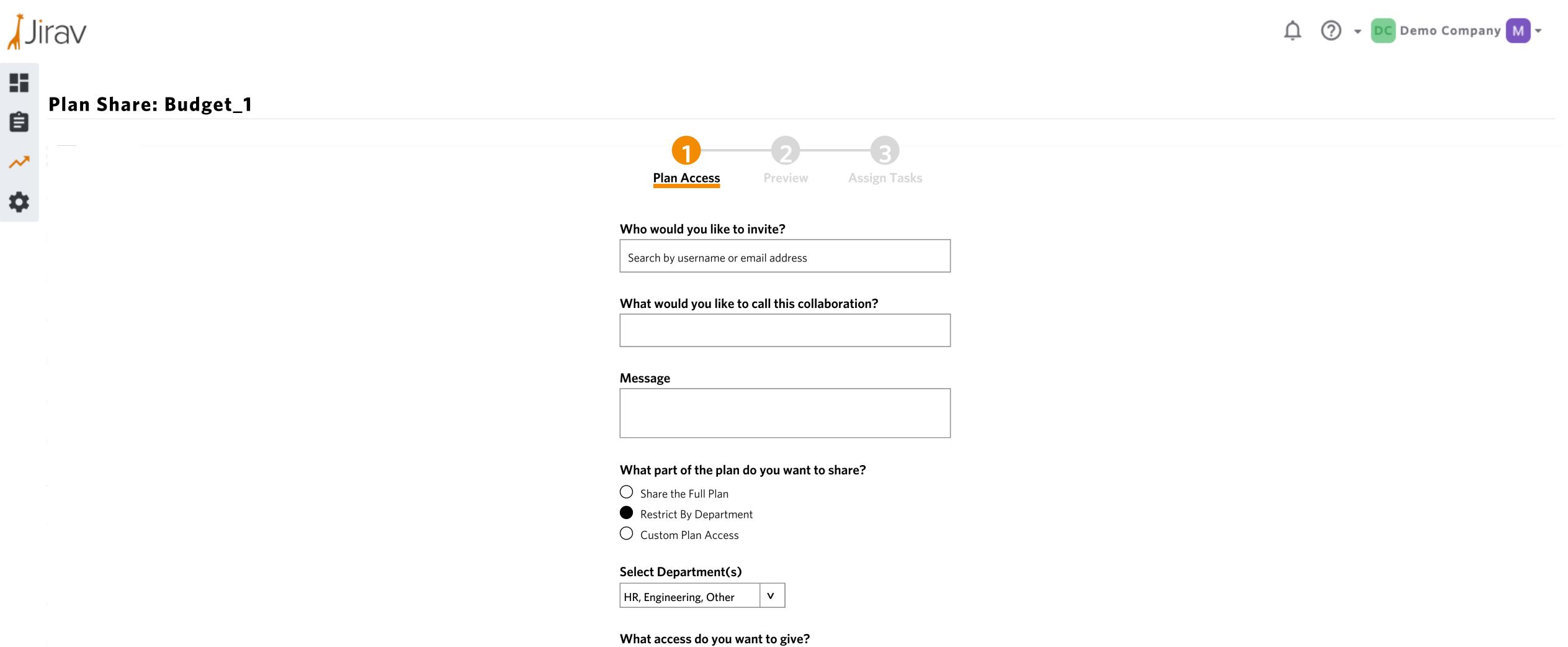
NEXT •







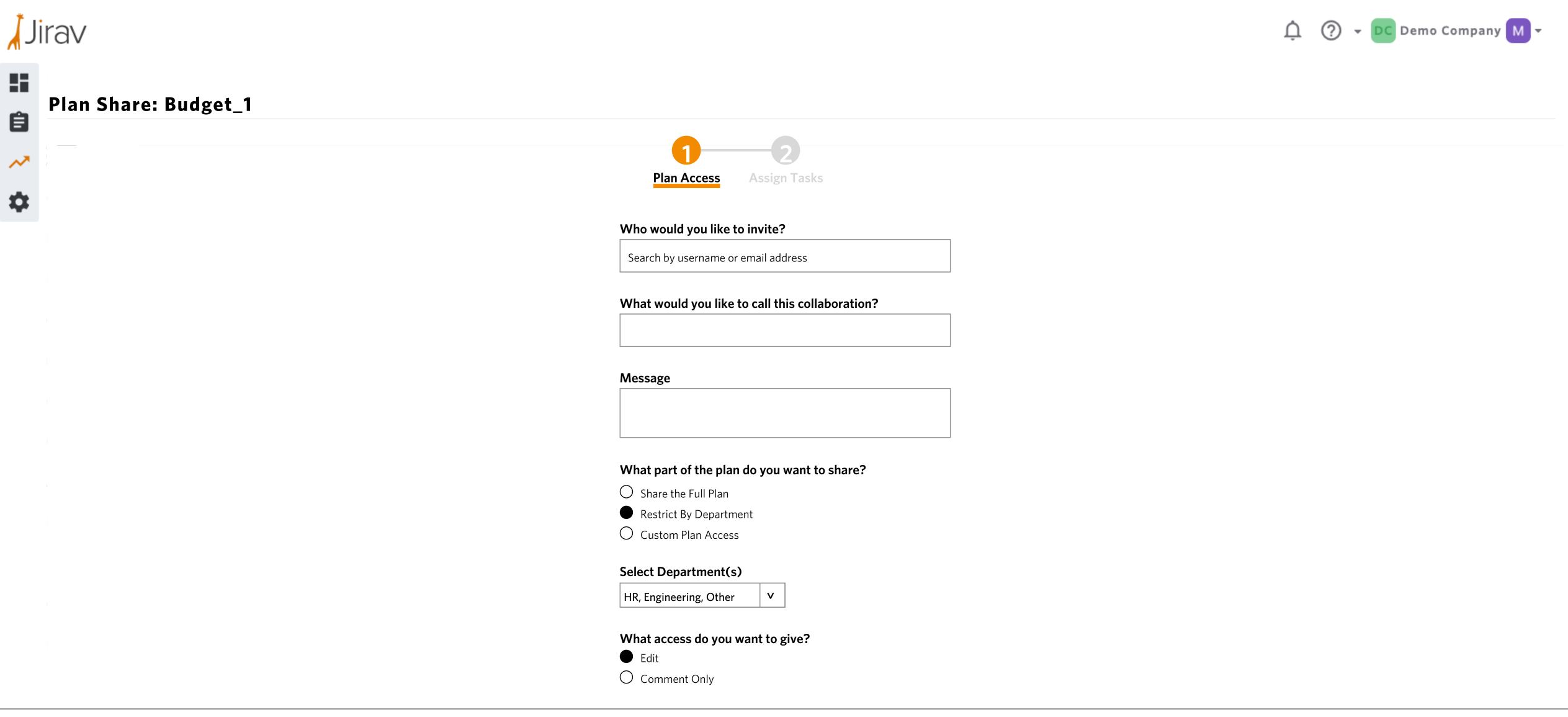




O Edit

O Comment Only





**PREVIEW** 

NEXT D







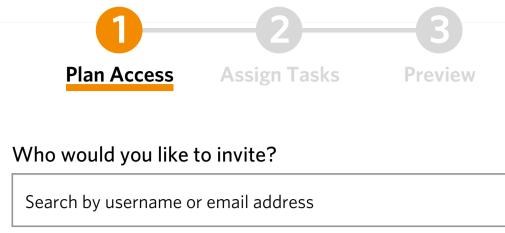




 $\Diamond$ 

Plan Share: Budget\_1

<b>~</b> ▼	



### What would you like to call this collaboration?

Message

### What part of the plan do you want to share?

- O Share the Full Plan
- Restrict By Department
- Custom Plan Access

### **Grant access by Department**

Department	Modules	Access
Apply to All Departments	All Modules	Full Edit Comment Only
☐ HR	All Modules	Full Edit Comment Only
Marketing	All Modules	Full Edit Comment Only
Engineering	All Modules	Full Edit Comment Only
Other Dept	All Modules	Full Edit Comment Only
Consolidated View	All Modules	Full Edit Comment Only

### Non-Department Specific Data

Modules	Access
✓ Select All	
<b>✓</b> Customers	Full Edit Comment Only
<b>✓</b> Bookings	Full Edit Comment Only
<b>✓</b> Assets	Full Edit Comment Only
<b>✓</b> Liabilities	Full Edit Comment Only
<b>✓</b> Equity	Full Edit Comment Only
<b>✓</b> Custom	Full Edit Comment Only

SHARE













 $\Diamond$ 

Budget\_1

e Car	Plan	Snare:	Bua



### Who would you like to invite?

Search by username or email address

### What would you like to call this collaboration?

### Message

### What part of the plan do you want to share?

- O Share the Full Plan
- Restrict By Department
- Custom Plan Access

### **Grant access by Department**

Department	Modules	Access
Apply to All Departments	All Modules	O Full Edit O Comment Only
☐ HR	All Modules	Full Edit Comment Only
Marketing	All Modules	O Full Edit O Comment Only
Engineering	All Modules	O Full Edit O Comment Only
Other Dept	All Modules	Full Edit Comment Only
Consolidated View	Rollover placeholder explanation	on goes here. FPO ent Only

### Non-Department Specific Data

Modules	Access
Select All	
<b>✓</b> Customers	Full Edit Comment Only
<b>✓</b> Bookings	Full Edit Comment Only
<b>✓</b> Assets	Full Edit Comment Only
<b>✓</b> Liabilities	Full Edit Comment Only
<b>Equity</b>	Full Edit Comment Only
<b>✓</b> Custom	Full Edit Comment Only

SHARE





~

\*









### Who would you like to invite?

Search by username or email address

What would you like to call this collaboration?

Message

### What part of the plan do you want to share?

O Share the Full Plan

Restrict By Department

Custom Plan Access

### **Grant access by Department**

Department	Modules	Access
✓ Apply to All Departments	Select All	Full Edit Comment Only
	Revenue	Full Edit Comment Only
	COGS	Full Edit Comment Only
	Staffing (Contains Confidential Data)	Full Edit Comment Only
	<b>✓</b> OpEx	Full Edit Comment Only
	<b>✓</b> Other	Full Edit Comment Only
	UPDATE Cancel	
<b>✓</b> HR	All Modules	O Full Edit O Comment Only
<b>✓</b> Marketing	All Modules	O Full Edit O Comment Only
<b>✓</b> Engineering	All Modules	O Full Edit O Comment Only
<b>✓</b> Other Dept	All Modules	O Full Edit O Comment Only
<b>✓</b> Consolidated View ●	All Modules	Full Edit Comment Only

### Non-Department Specific Data

Modules	Access
✓ Select All	
<b>✓</b> Customers	Full Edit Comment Only
<b>✓</b> Bookings	Full Edit Comment Only
<b>✓</b> Assets	Full Edit Comment Only
<b>✓</b> Liabilities	Full Edit Comment Only
<b>Equity</b>	Full Edit Comment Only
<b>✓</b> Custom	Full Edit Comment Only

SHARE



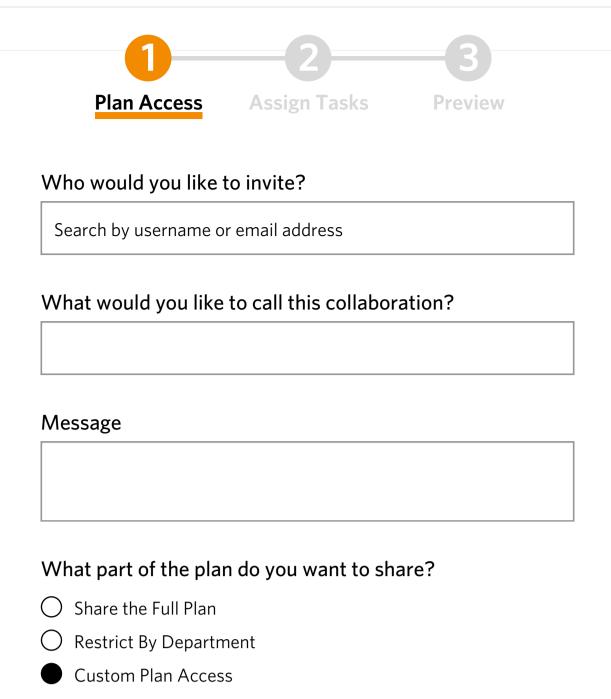
 $\mathbf{H}$ 

\*



# Plan Share: Budget\_1

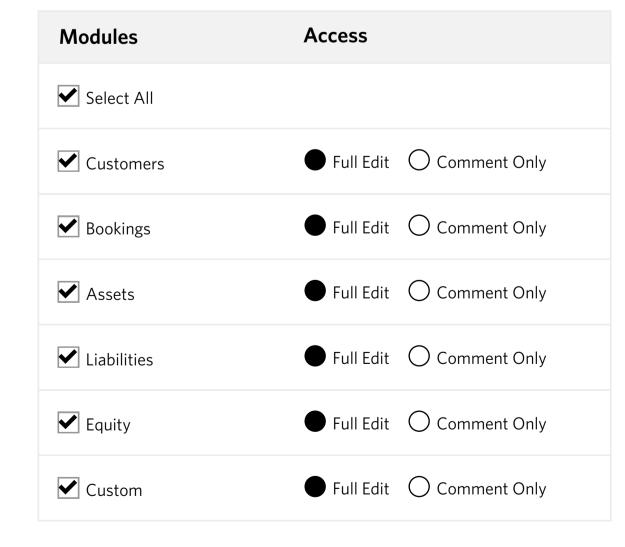




### **Grant access by Department**

Department	Modules	Access
Apply to All Departments	All Modules	O Full Edit O Comment Only
<b>✓</b> HR	Select All	Full Edit Comment Only
	Revenue	Full Edit Comment Only
	<b>✓</b> COGS	Full Edit Comment Only
	Staffing (Contains Confidential Data)	Full Edit Comment Only
	<b>✓</b> ОрЕх	Full Edit Comment Only
	<b>✓</b> Other	Full Edit Comment Only
	UPDATE Cancel	
Marketing	All Modules	O Full Edit O Comment Only
<b>✓</b> Engineering	All Modules	O Full Edit O Comment Only
Other Dept	All Modules	O Full Edit O Comment Only
✓ Consolidated View	All Modules	O Full Edit O Comment Only

### Non-Department Specific Data



SHARE













Ê

~

\*

Plan Share: Budget\_1





### Who would you like to invite?

Search by username or email address

### What would you like to call this collaboration?

### Message

### What part of the plan do you want to share?

- O Share the Full Plan
- Restrict By Department
- Custom Plan Access

### **Grant access by Department**

Department	Modules	Access
Apply to All Departments	All Modules	Full Edit Comment Only
<b>✓</b> HR	COGS, OpEx, Other	Mixed Access By Module
<b>✓</b> Marketing	All Modules	Full Edit Comment Only
Engineering	All Modules	Full Edit Comment Only
Other Dept	All Modules	Full Edit Comment Only
✓ Consolidated View	All Modules	Full Edit Comment Only

### Non-Department Specific Data

Modules	Access
✓ Select All	
<b>✓</b> Customers	Full Edit Comment Only
<b>✓</b> Bookings	Full Edit Comment Only
<b>✓</b> Assets	Full Edit Comment Only
<b>✓</b> Liabilities	Full Edit Comment Only
<b>Equity</b>	Full Edit Comment Only
<b>✓</b> Custom	Full Edit Comment Only

SHARE













Plan Share: Budget\_1



\*



### Who would you like to invite?

Search by username or email address

### What would you like to call this collaboration?

### Message

### What part of the plan do you want to share?

- O Share the Full Plan
- Restrict By Department
- Custom Plan Access

### **Grant access by Department**

Department	Modules	Access
✓ Apply to All Departments	All Modules 🖍	Full Edit Comment Only
<b>✓</b> HR	All Modules	Full Edit Comment Only
<b>✓</b> Marketing	All Modules	Full Edit Comment Only
<b>✓</b> Engineering	All Modules	Full Edit Comment Only
Other Dept	All Modules	Full Edit Comment Only
✓ Consolidated View	All Modules	Full Edit Comment Only

### Non-Department Specific Data

Modules	Access
✓ Select All	
<b>✓</b> Customers	Full Edit Comment Only
<b>✓</b> Bookings	Full Edit Comment Only
<b>✓</b> Assets	Full Edit Comment Only
<b>✓</b> Liabilities	Full Edit Comment Only
<b>Equity</b>	Full Edit Comment Only
<b>✓</b> Custom	Full Edit Comment Only

SHARE













\*

Plan Share: Budget\_1

~	ian Snare: Di	Duug



### Who would you like to invite?

Search by username or email address

### What would you like to call this collaboration?

### Message

### What part of the plan do you want to share?

- O Share the Full Plan
- Restrict By Department
- Custom Plan Access

### **Grant access by Department**

Department	Modules	Access
Apply to All Departments	All Modules	Full Edit Comment Only
<b>✓</b> HR	All Modules 🧪	Full Edit Comment Only
<b>✓</b> Marketing	All Modules	Full Edit Comment Only
Engineering	All Modules	Full Edit Comment Only
Other Dept	All Modules	Full Edit Comment Only
<b>✓</b> Consolidated View	All Modules	Full Edit Comment Only

### Non-Department Specific Data

Modules	Access
✓ Select All	
<b>✓</b> Customers	Full Edit Comment Only
<b>✓</b> Bookings	Full Edit Comment Only
<b>✓</b> Assets	Full Edit Comment Only
<b>✓</b> Liabilities	Full Edit Comment Only
<b>✓</b> Equity	Full Edit Comment Only
<b>✓</b> Custom	Full Edit Comment Only

SHARE















~~

# Plan Share: Budget\_1







**Plan Access** 

**Assign Tasks** 

**Preview** 

 $\Rightarrow \equiv$ 

Customers

**Bookings** 

Revenue

COGS

Staffing

OpEx

Other

Assets

Liabilities

Equity

Custom

Assumptions

**Drivers** 

Department	v	Access: Edit
Department		Access. Lait

COGS ⊕ ∨ ... <u>II</u> □ 🖸

Account	Department	Jan-18	Feb-18	Mar-18	Apr-18	May-18	Jun-18	Jul-18	Aug-18	Sep-18	Oct-18 No
Revenue	Unassigned	-	-	-	-	-	\$ 214,603	\$ 224,495	\$ 234,386	\$ 255,907	\$ 277,429 \$
Sales	Unassigned	-	-	-	-	-	\$ 234,138	\$ 244,030	\$ 253,921	\$ 273,941	\$ 295,463 \$
Other Revenue	Unassigned	-	-	-	-	-	\$ -19,534	\$ -19,534	\$ -19,534	\$ -18,034	\$ -18,034 \$
Interest Income	Unassigned	-	-	-	-	-	-	-	-	-	-
Unmapped	Unassigned	-	-	-	-	-	-	-	-	-	-
COGS	Unassigned	-	-	-	-	-	\$ 1,234	-	-	-	-
Cost of Goods Sold	Unassigned	-	-	-	-	-	\$ 1,234	-	-	-	-
Gross Margin \$	Unassigned	-	-	-	-	-	\$ 213,369	\$ 224,495	\$ 234,386	\$ 255,907	\$ 277,429 \$
Gross Margin %	Unassigned	-	-	-	-	-	99%	100%	100%	100%	100%

PREVIOUS

SHARE











Assign Task

100%



## Plan Share: Budget\_1







Customers

Bookings

Revenue

Staffing

COGS

n OpEx

Other

Assets

Liabilities

Equity

Custom

Assumptions

**Drivers** 





Unassigned

COGS 6 ∨ ... <u>LL</u> □ □

Gross Margin %

Account	Department	Jan-18	Feb-18	Mar-18	Apr-18	May-18	Ju	ın-18	Jul-18	Aug-18	Sep-18	Oct-18	Nov-
Revenue	Unassigned	-	-	-	-	-	\$	214,603	\$ 224,495	\$ 234,386 \$	255,907	\$ 277,429	\$
Sales	Unassigned	-	-	-	-	-	\$	234,138	\$ 244,030	\$ 253,921 \$	273,941	\$ 295,463	\$
Other Revenue	Unassigned	-	-	-	-	-	\$	-19,534	\$ -19,534	\$ -19,534 \$	-18,034	\$ -18,034	\$
Interest Income	Unassigned	-	-	-	-	-		-	-	-	-	-	
Unmapped	Unassigned	-	-	-	-	-		-	-	-	-	-	
COGS	Unassigned	-	-	-	-	-	\$	1,234	-	-	-	-	
Cost of Goods Sold	Unassigned	-	-	-	-	-	\$	1,234	-	-		-	
Gross Margin \$	Unassigned	-	-	-	-	-	s	213,369	\$ 224,495	\$ 234,386 \$	255,907	\$ 277,429	s







99%

100%

100%

100%













# Plan Share: Budget\_1



~~

 $\Rightarrow \equiv$ 

Customers

**Bookings** 

Revenue

COGS

Staffing

OpEx

Other

Assets

Equity

Liabilities

Custom

Assumptions

**Drivers** 





Assign Task



COGS ⊕ ∨ ... <u>II</u> □ 🖸

Assign specific tasks to collaborators at the table level.

Account	Department	Jan-18	Feb-18	Mar-18	Apr-18	May-18	Jun-18	Jul-18	Aug-18	Sep-18	Oct-18	No
Revenue	Unassigned	-	-	-	-	-	\$ 214,603	\$ 224,495	\$ 234,386	\$ 255,907 \$	277,429	\$
Sales	Unassigned	-	-	-	-	-	\$ 234,138	\$ 244,030	\$ 253,921	\$ 273,941 \$	295,463	\$
Other Revenue	Unassigned	-	-	-	-	-	\$ -19,534	\$ -19,534	\$ -19,534	\$ -18,034 \$	-18,034	\$
Interest Income	Unassigned	-	-	-	-	-	-	-	-	-	-	
Unmapped	Unassigned	-	-	-	-	-	-	-	-	-	-	
COGS	Unassigned	-	-	-	-	-	\$ 1,234	-	-	-	-	
Cost of Goods Sold	Unassigned	-	-	-	-	-	\$ 1,234	-	-	-	-	
Gross Margin \$	Unassigned	-	-	-	-	-	\$ 213,369	\$ 224,495	\$ 234,386	\$ 255,907 \$	277,429	\$
Gross Margin %	Unassigned	-	-	-	-	-	99%	100%	100%	100%	100%	

PREVIOUS

SHARE









### Plan Share: Budget\_1







Customers

**Bookings** 

Revenue

COGS

Staffing

👚 ОрЕх

Other

Assets

Equity

Liabilities

Custom

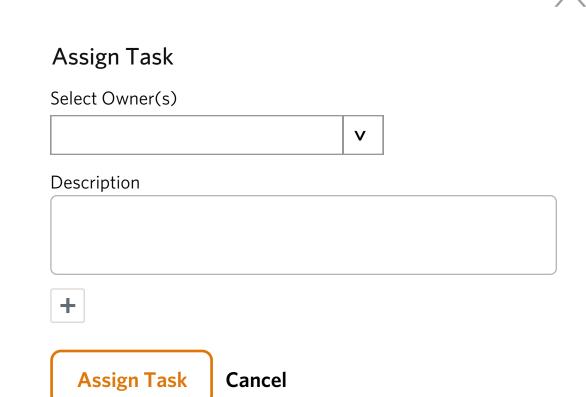
Assumptions

**Drivers** 





Account	Department	Jan-18	Feb-18	Mar-18	Apr-18	May-18	Jun-18	Jul-18
Revenue	Unassigned	-	-	-	-	-	\$ 214,603	\$ 2
Sales	Unassigned	-	-	-	-	-	\$ 234,138	\$ 2
Other Revenue	Unassigned	-	-	-	-	-	\$ -19,534	\$ -
Interest Income	Unassigned	-	-	-	-	-	-	
Unmapped	Unassigned	-	-	-	-	-	-	
COGS	Unassigned	-	-	-	-	-	\$ 1,234	
Cost of Goods Sold	Unassigned	-	-	-	-	-	\$ 1,234	
Gross Margin \$	Unassigned	-	-	-	-	-	\$ 213,369	\$ 2
Gross Margin %	Unassigned	-	-	-	-	-	99%	















### Plan Share: Budget\_1

Department







Customers

Bookings

Revenue

cogs

Staffing

CpEx

Other

Assets

Equity

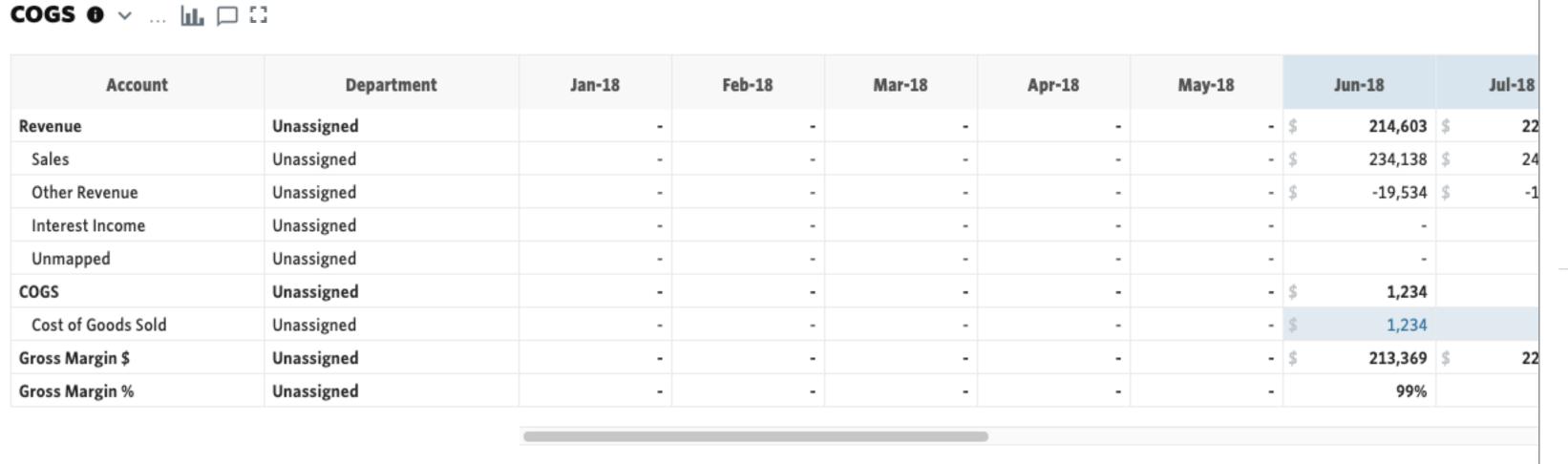
Liabilities

Custom

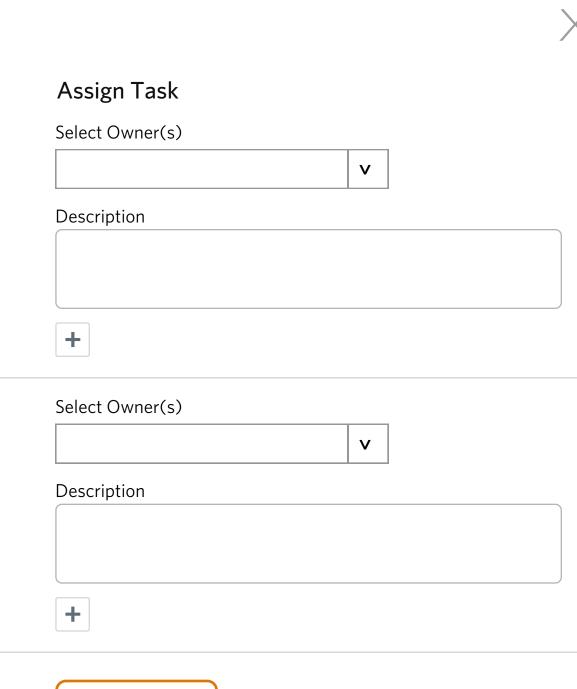
Assumptions

**Drivers** 





Access: Edit



Cancel

**Assign Task** 



















# Plan Share: Budget\_1







Customers

Bookings

Revenue

COGS

Staffing

OpEx

Other

Assets

Equity

Liabilities

Custom

Assumptions

**Drivers** 





### COGS ⊕ ∨ ... <u>II</u> □ 🖸

Account	Department	Jan-18	Feb-18	Mar-18	Apr-18	May-18	Jun-18	Jul-18
Revenue	Unassigned	-	-	-	-	-	\$ 214,603	\$ 2:
Sales	Unassigned	-	-	-	-	-	\$ 234,138	\$ 2
Other Revenue	Unassigned	-	-	-	-	-	\$ -19,534	\$ -
Interest Income	Unassigned	-	-	-	-	-	-	
Unmapped	Unassigned	-	-	-	-	-	-	
COGS	Unassigned	-	-	-	-	-	\$ 1,234	
Cost of Goods Sold	Unassigned	-	-	-	-	-	\$ 1,234	
Gross Margin \$	Unassigned	-	-	-	-	-	\$ 213,369	\$ 2
Gross Margin %	Unassigned	-	-	-	-	-	99%	

### **Assign Task**

Jan 05, 2021

Assigned to: Jim Morrison, Robby Kreiger

Lorem ipsum dolor sit amet, consectetur adipiscing elit, sed do.





Your task(s) have been Assigned!



















## Plan Share: Budget\_1







Customers

Bookings

Revenue

COGS

Staffing

OpEx

Other

Assets

Liabilities

Equity

Custom

Assumptions

**Drivers** 



Access: Edit

COGS ⊕ ∨ ... <u>LL</u> □ □

Department

Account	Department	Jan-18	Feb-18	Mar-18	Apr-18	May-18	Jun-18	Jul-18
Revenue	Unassigned	-	-	-	-	-	\$ 214,603	\$ 2
Sales	Unassigned	-	-	-	-	-	\$ 234,138	\$ 24
Other Revenue	Unassigned	-	-	-	-	-	\$ -19,534	\$ -:
Interest Income	Unassigned	-	-	-	-	-	-	
Unmapped	Unassigned	-	-	-	-	-	-	
COGS	Unassigned	-	-	-	-	-	\$ 1,234	
Cost of Goods Sold	Unassigned	-	-	-	-	-	\$ 1,234	
Gross Margin \$	Unassigned	-	-	-	-	-	\$ 213,369	\$ 2:
Gross Margin %	Unassigned	-	-	-	-	-	99%	

### **Assign Task**

Jan 05, 2021

Assigned to: Jim Morrison, Robby Kreiger

Lorem ipsum dolor sit amet, consectetur adipiscing elit, sed do.

























# Plan Share: Budget\_1







Customers

Bookings

Revenue

COGS

Staffing

OpEx

Other

Assets

Equity

Liabilities

Custom

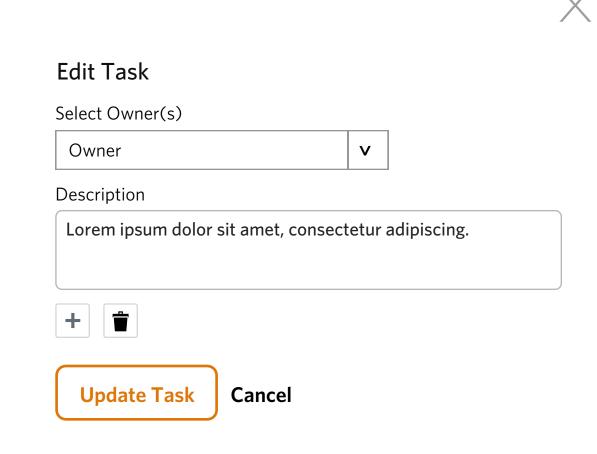
Assumptions

**Drivers** 





Account	Department	Jan-18	Feb-18	Mar-18	Apr-18	May-18	Jun-18	Jul-18
Revenue	Unassigned	-	-	-	-	-	\$ 214,603	\$ 22
Sales	Unassigned	-	-	-	-	-	\$ 234,138	\$ 24
Other Revenue	Unassigned	-	-	-	-	-	\$ -19,534	\$ -1
Interest Income	Unassigned	-	-	-	-	-	-	
Unmapped	Unassigned	-	-	-	-	-	-	
COGS	Unassigned	-	-	-	-	-	\$ 1,234	
Cost of Goods Sold	Unassigned	-	-	-	-	-	\$ 1,234	
Gross Margin \$	Unassigned	-	-	-	-	-	\$ 213,369	\$ 22
Gross Margin %	Unassigned	-	-	-	-	-	99%	





















# Plan Share: Budget\_1







Customers

Bookings

Revenue

COGS

Staffing

OpEx

Other

Assets

Equity

Liabilities

Custom

Assumptions

**Drivers** 





### COGS ⊕ ∨ ... <u>II</u> □ □

Department

Account	Department	Jan-18	Feb-18	Mar-18	Apr-18	May-18	Jun-18	Jul-18
Revenue	Unassigned	-	-	-	-	-	\$ 214,603	\$ 2
Sales	Unassigned	-	-	-	-	-	\$ 234,138	\$ 2
Other Revenue	Unassigned	-	-	-	-	-	\$ -19,534	\$ -
Interest Income	Unassigned	-	-	-	-	-	-	
Unmapped	Unassigned	-	-	-	-	-	-	
COGS	Unassigned	-	-	-	-	-	\$ 1,234	
Cost of Goods Sold	Unassigned	-	-	-	-	-	\$ 1,234	
Gross Margin \$	Unassigned	-	-	-	-	-	\$ 213,369	\$ 2
Gross Margin %	Unassigned	-	-	-	-	-	99%	

Access: Edit

#### **Task List**

#### **Module Name**

#### **Department Name**

Jan 05, 2021

Assigned to: Jim Morrison, Robby Kreiger

Lorem ipsum dolor sit amet, consectetur adipiscing elit, sed do.



Jan 05, 2021

Assigned to: Jim Morrison, Robby Kreiger

Lorem ipsum dolor sit amet, consectetur adipiscing elit, sed do.







#### **Department Name**

Jan 05, 2021

Assigned to: Jim Morrison, Robby Kreiger

Lorem ipsum dolor sit amet, consectetur adipiscing elit, sed do.

























~

# Plan Share: Budget\_1





**Preview** 

All Tasks



Customers

Bookings

Revenue

COGS

Staffing

OpEx

Other

Assets

Liabilities

Equity

Custom

Assumptions

**Drivers** 



### COGS ⊕ ∨ ... <u>II</u> □ 🖫

Account	Department	Jan-18	Feb-18	Mar-18	Apr-18	May-18	Jun-18	Jul-18
Revenue	Unassigned	-	-	-	-	-	\$ 214,603	\$ 2
Sales	Unassigned	-	-	-	-	-	\$ 234,138	\$ 2
Other Revenue	Unassigned	-	-	-	-	-	\$ -19,534	\$ -
Interest Income	Unassigned	-	-	-	-	-	-	
Unmapped	Unassigned	-	-	-	-	-	-	
COGS	Unassigned	-	-	-	-	-	\$ 1,234	
Cost of Goods Sold	Unassigned	-	-	-	-	-	\$ 1,234	
Gross Margin \$	Unassigned	-	-	-	-	-	\$ 213,369	\$ 2
Gross Margin %	Unassigned	-	-	-	-	-	99%	

### **Task List**

#### **Module Name**

#### **Department Name**

Jan 05, 2021

Assigned to: Jim Morrison, Robby Kreiger

Lorem ipsum dolor sit amet, consectetur adipiscing elit, sed do.

٧







Owner	

Description Lorem ipsum dolor sit amet, consectetur adipiscing.





Cancel

#### Department Name

Jan 05, 2021

Assigned to: Jim Morrison, Robby Kreiger

Lorem ipsum dolor sit amet, consectetur adipiscing elit,













## Plan Share: Budget\_1



Assign Tasks **Plan Access** 

**Preview** 

All Tasks

 $\Rightarrow \equiv$ 

Customers

**Bookings** 

Revenue

COGS

Staffing

OpEx

Other

Assets

Equity

Liabilities

Custom

Assumptions

**Drivers** 



	Option i												<u></u>
COGS 0 V .	Option 2 Option 3											As	sign Task
	Option 5												
Accoun	nt	Department	Jan-18	Feb-18	Mar-18	Apr-18	May-18	Jun-18	Jul-18	Aug-18	Sep-18	Oct-18	Nov-
Revenue	U	Jnassigned		-	-		-	\$ 214,603	\$ 224,495	\$ 234,386	\$ 255,907	\$ 277,429	\$
Sales	U	Jnassigned		-	-	-	-	\$ 234,138	\$ 244,030	\$ 253,921	\$ 273,941	\$ 295,463	\$
Other Revenue	U	Jnassigned		-	-		-	\$ -19,534	\$ -19,534	\$ -19,534	\$ -18,034	\$ -18,034	\$
Interest Income	U	Jnassigned		-	-		-	-	-	-	-	-	
Unmapped	U	Jnassigned		-	-		-	-	-	-	-	-	
cogs	U	Jnassigned		-	-	-	-	\$ 1,234	-	-	-	-	
Cost of Goods Solo	d U	Jnassigned		-	-	-	-	\$ 1,234	-	-	-	-	
Gross Margin \$	U	Jnassigned		-	-		-	\$ 213,369	\$ 224,495	\$ 234,386	\$ 255,907	\$ 277,429	\$
Gross Margin %	U	Jnassigned		-	-		-	99%	100%	100%	100%	100%	

PREVIOUS















~

\*



|--|

# Plan Share Management

Search Recipients

Name =	Created By =	Created On =	Shared By =	Shared On =	Last Edited =	Progress =	Plan Actions
V Plan Name	Robby Krieger	2020-10-05 10:13:14 AM	Brad Whitford	2020-10-30 10:13:14 AM	2020-11-05 10:13:14 AM	0/20	☑ Edit Plan Access ☑ View ☐ Manage Tasks 🛅 Delete 🧲 Share With
V Plan Name	Robby Krieger	2020-10-05 10:13:14 AM	Brad Whitford	2020-10-30 10:13:14 AM	2020-11-05 10:13:14 AM	0/20	Ø Edit Plan Access        View        Î Manage Tasks        Delete        Share With        Access        Name With        Name With
<b>V</b> Plan Name	Robby Krieger	2020-10-05 10:13:14 AM	Brad Whitford	2020-10-30 10:13:14 AM	2020-11-05 10:13:14 AM	0/20	Ø Edit Plan Access       Ø View       Î Manage Tasks       Delete       Share With
V Plan Name	Robby Krieger	2020-10-05 10:13:14 AM	Brad Whitford	2020-10-30 10:13:14 AM	2020-11-05 10:13:14 AM	0/20	Ø Edit Plan Access       Ø View       Î Manage Tasks       Delete       Share With













~

\*





# Plan Share Management

Search Recipients

Name =	Created By =	Created On =	Shared By =	Shared On =	Last Edited =	Progress =	Plan Actions
Plan Name	Robby Krieger	2020-10-05 10:13:14	AM Brad Whitford	2020-10-30 10:13:14 AM	2020-11-05 10:13:14 AM	0/20	🖍 Edit Plan Access 👁 View 📋 Manage Tasks 🛅 Delete 🧲 Share With
✔ Plan Name	Robby Krieger	2020-10-05 10:13:14	AM Brad Whitford	2020-10-30 10:13:14 AM	2020-11-05 10:13:14 AM	0/20	🖍 Edit Plan Access 👁 View 📋 Manage Tasks 🛅 Delete < Share With
• Plan Name	Robby Krieger	2020-10-05 10:13:14	AM Brad Whitford	2020-10-30 10:13:14 AM	2020-11-05 10:13:14 AM	0/20	🖍 Edit Plan Access 👁 View 📋 Manage Tasks 🛅 Delete < Share With
Shared With	Last	Viewed	Last Edited	Status Revok	ed By Progress	Actions	
JoePerry@bobsfinan	ce.com 2020	D-10-05 10:13:14 AM	2020-10-05 10:13:14 AM	Active	10/20	<b>⊗</b> Revoke	
MickFoley@company	y.com 2020	O-10-05 10:13:14 AM	2020-10-05 10:13:14 AM	Revoked Stever	n Tyler		
Rodericktoombs@pip	per.com 2020	D-10-05 10:13:14 AM	2020-10-05 10:13:14 AM	Complete	10/10	<b>⊗</b> Revoke	
<b>V</b> Plan Name	Robby Krieger	2020-10-05 10:13:14	AM Brad Whitford	2020-10-30 10:13:14 AM	2020-11-05 10:13:14 AM	0/20	







Search Recipients

Plan Share Management





# Warning

X

Are you sure you want to revoke access? This cannot be undone

> No Yes

Name =	Created By =	Created On =	Shared By =	Shared On =	Last Edited =	Progress =	Plan Actions
V Plan Name	Robby Krieger	2020-10-05 10:13:14 AM	Brad Whitford	2020-10-30 10:13:14 AM	2020-11-05 10:13:14 AM	0/20	Edit Plan Access View 🖺 Manage Tasks 🗖 Delete < Share With
<b>V</b> Plan Name	Robby Krieger	2020-10-05 10:13:14 AM	Brad Whitford	2020-10-30 10:13:14 AM	2020-11-05 10:13:14 AM	0/20	Edit Plan Access View 🖺 Manage Tasks 🛅 Delete 🧲 Share With
<b>V</b> Plan Name	Robby Krieger	2020-10-05 10:13:14 AM	Brad Whitford	2020-10-30 10:13:14 AM	2020-11-05 10:13:14 AM	0/20	☑ Edit Plan Access ☑ View ☐ Manage Tasks ☐ Delete < Share With
V Plan Name	Robby Krieger	2020-10-05 10:13:14 AM	Brad Whitford	2020-10-30 10:13:14 AM	2020-11-05 10:13:14 AM	0/20	Edit Plan Access View 🖺 Manage Tasks 🛅 Delete 🧲 Share With







Search Recipients

**Plan Share Management** 





# Congratulations!

X

You have invited

- Jim Morrison
- Mark Callaway to collaborate on Budget\_1.

Close Window

Name =	Created By =	Created On =	Shared By =	Shared On =	EUGT EWITON	11051000	nsns
V Plan Name	Robby Krieger	2020-10-05 10:13:14 AM	Brad Whitford	2020-10-30 10:13:14 AM	2020-11-05 10:13:14 AM	0/20	Edit Plan Access View 🖺 Manage Tasks 👼 Delete 🧲 Share With
V Plan Name	Robby Krieger	2020-10-05 10:13:14 AM	Brad Whitford	2020-10-30 10:13:14 AM	2020-11-05 10:13:14 AM	0/20	Edit Plan Access View 🖺 Manage Tasks 👼 Delete 🧲 Share With
V Plan Name	Robby Krieger	2020-10-05 10:13:14 AM	Brad Whitford	2020-10-30 10:13:14 AM	2020-11-05 10:13:14 AM	0/20	Edit Plan Access View 🖺 Manage Tasks 👼 Delete 🧲 Share With
V Plan Name	Robby Krieger	2020-10-05 10:13:14 AM	Brad Whitford	2020-10-30 10:13:14 AM	2020-11-05 10:13:14 AM	0/20	Edit Plan Access View 🖺 Manage Tasks 👼 Delete 🧲 Share With









Plan Share Management





Budget\_1 v

Share	^	
-------	---	--







# Plan Share Management

Search Recipients

Name =	Created By =	Created On =	Shared By =	Shared On =	Last Edited =	Progress =	Plan Actions
<b>V</b> Plan Name	Robby Krieger	2020-10-05 10:13:14 AM	Brad Whitford	2020-10-30 10:13:14 AM	2020-11-05 10:13:14 AM	0/20	Edit Plan Access View 🖺 Manage Tasks 🛅 Delete 🧲 Share With
V Plan Name	Robby Krieger	2020-10-05 10:13:14 AM	Brad Whitford	2020-10-30 10:13:14 AM	2020-11-05 10:13:14 AM	0/20	☑ Edit Plan Access ☑ View ☐ Manage Tasks 🛅 Delete 🧲 Share With
V Plan Name	Robby Krieger	2020-10-05 10:13:14 AM	Brad Whitford	2020-10-30 10:13:14 AM	2020-11-05 10:13:14 AM	0/20	☑ Edit Plan Access ☑ View ☐ Manage Tasks 🛅 Delete 🧲 Share With
V Plan Name	Robby Krieger	2020-10-05 10:13:14 AM	Brad Whitford	2020-10-30 10:13:14 AM	2020-11-05 10:13:14 AM	0/20	Ø Edit Plan Access        View        Î Manage Tasks        Delete        Share With        Access        Name With        Name With













PLAN ACTIVE Budget\_1 ~

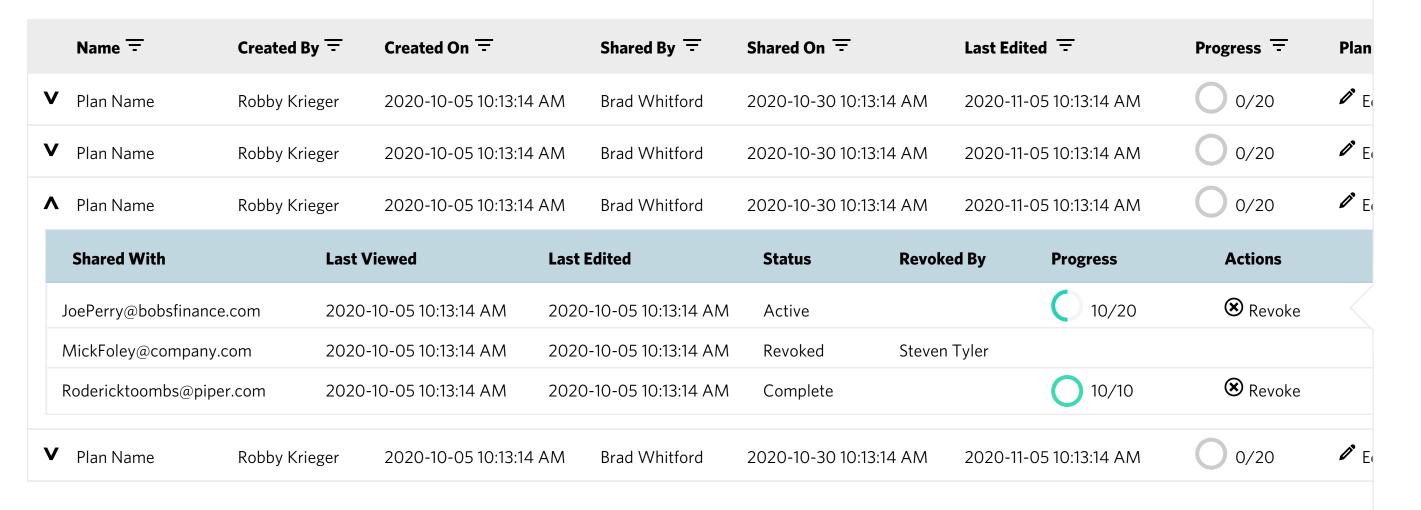


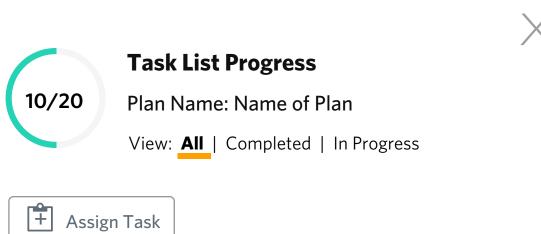






### **Plan Share Management**





#### **Module Name**

#### **Department Name**

Jan 05, 2021

Assigned to: Jim Morrison, Robby Kreiger

Lorem ipsum dolor sit amet, consectetur adipiscing elit, sed do.

#### Status: In Progress



Jan 05, 2021

Assigned to: Jim Morrison, Robby Kreiger

Lorem ipsum dolor sit amet, consectetur adipiscing elit, sed do.

#### Status: Completed 📀





#### **Module Name**

#### Department Name

Jan 05, 2021

Assigned to: Jim Morrison, Robby Kreiger

Lorem ipsum dolor sit amet, consectetur adipiscing elit,













Budget\_1 ∨














Bookings

Revenue

COGS

Staffing

OpEx

Other

Assets

Liabilities

Equity

Custom

Assumptions

**Drivers** 

Access: Edit ٧ Department 65

COGS ⊕ ∨ ... <u>II</u> □ 🖫



Account	Department	Jan-18	Feb-18	Mar-18	Apr-18	May-18	Jun-18	Jul-18	Aug-18	Sep-18	Oct-18	Nov-
Revenue	Unassigned	-	-	-	-	-	\$ 214,603	\$ 224,495	\$ 234,386	\$ 255,907	\$ 277,429	\$
Sales	Unassigned	-	-	-	-	-	\$ 234,138	\$ 244,030	\$ 253,921	\$ 273,941	\$ 295,463	\$
Other Revenue	Unassigned	-	-	-	-	-	\$ -19,534	\$ -19,534	\$ -19,534	\$ -18,034	\$ -18,034	\$
Interest Income	Unassigned	-	-	-	-	-	-	-	-	-	-	
Unmapped	Unassigned	-	-	-	-	-	-	-	-	-	-	
COGS	Unassigned	-	-	-	-	-	\$ 1,234	-	-	-	-	
Cost of Goods Sold	Unassigned	-	-	-	-	-	\$ 1,234	-	-	-	-	
Gross Margin \$	Unassigned	-	-	-	-	-	\$ 213,369	\$ 224,495	\$ 234,386	\$ 255,907	\$ 277,429	\$
Gross Margin %	Unassigned	-	-	-	-	-	99%	100%	100%	100%	100%	
Gross Margin %	Unassigned	-	-	-	-	-	99%	100%	100%	100%	100%	














~~

\*

# **Edit Plan Share: Budget\_1**



#### **Edit Plan Access**

What part of the plan do you want to share?

O Share the Full Plan

Restrict By Department

O Custom Plan Access

#### Select Department(s)

HR, Engineering, Other

#### What access do you want to give?

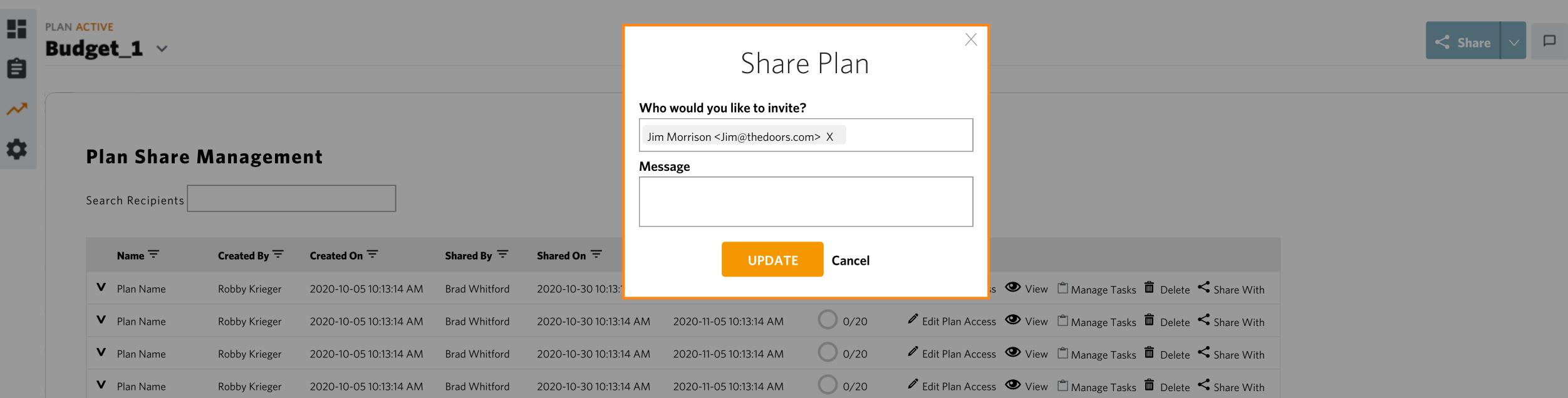
Edit

O Comment Only

Cancel UPDATE













Plan Share Management

Search Recipients







# Warning

Are you sure you want to delete the share? This cannot be undone

> No Yes

Name =	Created By =	Created On =	Shared By =	Shared On =	Last Edited =	Progress =	Plan Actions
V Plan Name	Robby Krieger	2020-10-05 10:13:14 AM	Brad Whitford	2020-10-30 10:13:14 AM	2020-11-05 10:13:14 AM	0/20	☑ Edit Plan Access ☑ View ☐ Manage Tasks 🛅 Delete 🧲 Share With
V Plan Name	Robby Krieger	2020-10-05 10:13:14 AM	Brad Whitford	2020-10-30 10:13:14 AM	2020-11-05 10:13:14 AM	0/20	Ø Edit Plan Access       Ø View       Î Manage Tasks       Delete       Share With
V Plan Name	Robby Krieger	2020-10-05 10:13:14 AM	Brad Whitford	2020-10-30 10:13:14 AM	2020-11-05 10:13:14 AM	0/20	Ø Edit Plan Access       Ø View       Î Manage Tasks       Delete       Share With
V Dlan Nama	Dahh. Kaiana	2020 10 05 10:12:14 444	D., d \ \ / /   - ; + f = , , d	2020 10 20 10:12:14 444	2020 11 05 10.12.14 AAA	0.00	Fdit Dlan Access ( View Manager Table













PLAN ACTIVE Budget\_1 v











**Bookings** 

Revenue

COGS

Staffing

OpEx

Other

Assets

Liabilities

Equity

Custom

Assumptions

**Drivers** 

Department 5		V		Access: Edit	
--------------	--	---	--	--------------	--

#### COGS ⊕ ∨ ... <u>II</u> □ 🖽

Tasks	
-------	--

Account	Department	Jan-18	Feb-18	Mar-18	Apr-18	May-18	Jun-18	Jul-18	Aug-18	Sep-18	Oct-18 Nov-
Revenue	Unassigned	-	-	-	-	-	\$ 214,603	\$ 224,495	\$ 234,386	\$ 255,907	\$ 277,429 \$
Sales	Unassigned	-	-	-	-	-	\$ 234,138	\$ 244,030	\$ 253,921	\$ 273,941	\$ 295,463 \$
Other Revenue	Unassigned	-	-	-	-	-	\$ -19,534	\$ -19,534	\$ -19,534	\$ -18,034	\$ -18,034 \$
Interest Income	Unassigned	-	-	-	-	-	-	-	-	-	-
Unmapped	Unassigned	-	-	-	-	-	-	-	-	-	-
COGS	Unassigned	-	-	-	-	-	\$ 1,234	-	-	-	-
Cost of Goods Sold	Unassigned	-	-	-	-	-	\$ 1,234	-	-	-	-
Gross Margin \$	Unassigned	-	-	-	-	-	\$ 213,369	\$ 224,495	\$ 234,386	\$ 255,907	\$ 277,429 \$
Gross Margin %	Unassigned	-	-	-	-	-	99%	100%	100%	100%	100%













PLAN PREVIEW Budget\_1 v



Assign New Tasks







Bookings

Customers

Revenue

COGS

Staffing

OpEx

Other

Assets

Liabilities

Equity

Custom

Assumptions

**Drivers** 

Department 65 Access: Edit

COGS ⊕ ∨ ... <u>II</u> □ 🖽


Tasks
-------

Account	Department	Jan-18	Feb-18	Mar-18	Apr-18	May-18	Jun-18	Jul-18	Aug-18	Sep-18	Oct-18	Nov-
Revenue	Unassigned	-	-	-	-	-	\$ 214,603	\$ 224,495	\$ 234,386	\$ 255,907	\$ 277,429	\$
Sales	Unassigned	-	-	-	-	-	\$ 234,138	\$ 244,030	\$ 253,921	\$ 273,941	\$ 295,463	\$
Other Revenue	Unassigned	-	-	-	-	-	\$ -19,534	\$ -19,534	\$ -19,534	\$ -18,034	\$ -18,034	\$
Interest Income	Unassigned	-	-	-	-	-	-	-	-	-	-	
Unmapped	Unassigned	-	-	-	-	-	-	-	-	-	-	
COGS	Unassigned	-	-	-	-	-	\$ 1,234	-	-	-	-	
Cost of Goods Sold	Unassigned	-	-	-	-	-	\$ 1,234	-	-	-	-	
Gross Margin \$	Unassigned	-	-	-	-	-	\$ 213,369	\$ 224,495	\$ 234,386	\$ 255,907	\$ 277,429	\$
Gross Margin %	Unassigned	-	-	-	-	-	99%	100%	100%	100%	100%	





PLAN ACTIVE Budget\_1 ~



Revenue

COGS ⊕ ∨ ... <u>IL</u> □ □

Staffing

COGS

OpEx

Other

Assets

Liabilities

Equity

Custom

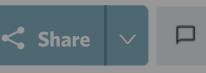
Assumptions

Drivers

# Let's Collaborate

You have been invited by Mike Hough to collaborate on Budget\_1.

**Get Started** 



Dept: Unassigned

Account	Department	Jan-18	Feb-18	Mar-18	Apr-18	May-18	Jun-18	Jul-18	Aug-18	Sep-18	Oct-18	Nov-
Revenue	Unassigned			-			\$ 214,603 \$	224,495	\$ 234,386	\$ 255,907	\$ 277,429	\$
Sales	Unassigned	-		-			\$ 234,138 \$	244,030	\$ 253,921	\$ 273,941	\$ 295,463	\$
Other Revenue	Unassigned	-		-			\$ -19,534 \$	-19,534	\$ -19,534	\$ -18,034	\$ -18,034	\$
Interest Income	Unassigned	-		-				-		-	-	
Unmapped	Unassigned	-		-				-		-	-	
COGS	Unassigned	-		-			\$ 1,234	-		-	-	
Cost of Goods Sold	Unassigned	-		-			\$ 1,234	-	-	-	-	
Gross Margin \$	Unassigned			-			\$ 213,369 \$	224,495	\$ 234,386	\$ 255,907	\$ 277,429	\$
Gross Margin %	Unassigned			-			99%	100%	100%	100%	100%	













PLAN COLLABORATION

## Budget\_1 ~









## Collaboration Instructions (FPO)

Lorem ipsum dolor sit amet, consectetur adipiscing elit, sed do eiusmod tempor incididunt ut labore et dolore magna aliqua. Ut enim ad minim veniam, quis nostrud exercitation ullamco laboris nisi ut aliquip ex ea commodo consequat. Duis aute irure dolor in reprehenderit in voluptate velit esse cillum dolore eu fugiat nulla pariatur. Excepteur sint occaecat cupidatat non proident, sunt in culpa qui officia deserunt mollit anim id est laborum.







Customers

**Bookings** 

Revenue



Staffing



Other



Liabilities

Equity

### COGS ⊕ ∨ ... <u>II</u> □ 🖸

<u> </u>	View Task
<b>Y</b>	View Lask

Dept: Unassigned


Account	Department	Jan-18	Feb-18	Mar-18	Apr-18	May-18	Jun-18	Jul-18	Aug-18	Sep-18	Oct-18	Nov-
Revenue	Unassigned	-	-	-	-	-	\$ 214,603 \$	224,495	\$ 234,386	\$ 255,907	\$ 277,429	\$
Sales	Unassigned	-	-	-	-	-	\$ 234,138 \$	244,030	\$ 253,921	\$ 273,941	\$ 295,463	\$
Other Revenue	Unassigned	-	-	-	-	-	\$ -19,534 \$	-19,534	\$ -19,534	\$ -18,034	\$ -18,034	\$
Interest Income	Unassigned	-	-	-	-	-	-	-	-	-	-	
Unmapped	Unassigned	-	-	-	-	-	-		-	-	-	
COGS	Unassigned	-	-	-	-	-	\$ 1,234	-	-	-	-	
Cost of Goods Sold	Unassigned	-	-	-	-	-	\$ 1,234	-	-	-	-	
Gross Margin \$	Unassigned	-	-	-	-	-	\$ 213,369 \$	224,495	\$ 234,386	\$ 255,907	\$ 277,429	\$
Gross Margin %	Unassigned	-	-	-	-	-	99%	100%	100%	100%	100%	













PLAN ACTIVE

# Budget\_1 ~







Customers

**Bookings** 

Revenue

COGS

Staffing

CpEx

Other

Assets


Equity

Liabilities

Custom

Assumptions

**Drivers** 



Task
------

Account	Department	Jan-18	Feb-18	Mar-18	Apr-18	May-18	Jun-18	Jul-18	Aug-18	Sep-18	Oct-18 Nov-
Revenue	Unassigned	-	-	-	-	-	\$ 214,603	\$ 224,495	\$ 234,386	\$ 255,907	\$ 277,429 \$
Sales	Unassigned	-	-	-	-	-	\$ 234,138	\$ 244,030	\$ 253,921	\$ 273,941	\$ 295,463 \$
Other Revenue	Unassigned	-	-	-	-	-	\$ -19,534	\$ -19,534	\$ -19,534	\$ -18,034	\$ -18,034 \$
Interest Income	Unassigned	-	-	-	-	-	-	-	-	-	-
Unmapped	Unassigned	-	-	-	-	-	-	-	-	-	-
COGS	Unassigned	-	-	-	-	-	\$ 1,234	-	-	-	-
Cost of Goods Sold	Unassigned	-	-	-	-	-	\$ 1,234	-	-	-	-
Gross Margin \$	Unassigned	-	-	-	-	-	\$ 213,369	\$ 224,495	\$ 234,386	\$ 255,907	\$ 277,429 \$
Gross Margin %	Unassigned	-	-	-	-	-	99%	100%	100%	100%	100%













Budget\_1 ∨









**Bookings** 

Revenue

COGS

Staffing

OpEx

Other

Assets

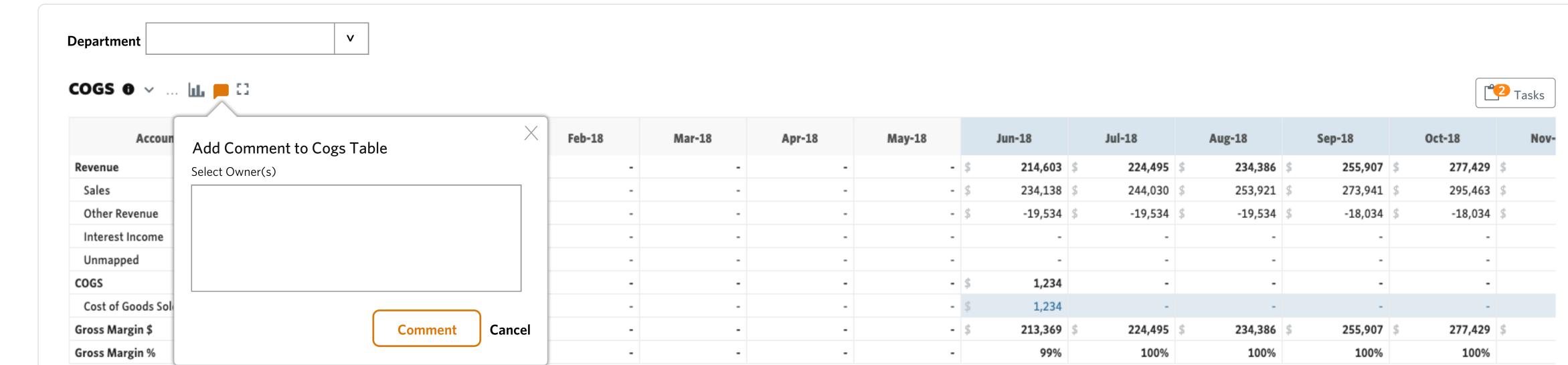
Liabilities

Custom

Equity

Assumptions

**Drivers** 















PLAN ACTIVE Budget\_1 ~

All Tasks < Share











**Bookings** 

Revenue

COGS

Staffing

OpEx

Other

Assets

Liabilities

Equity

Custom

Assumptions

**Drivers** 

V Department

COGS ⊕ ∨ ... <u>II</u> □ □

Account	Department	Jan-18	Feb-18	Mar-18	Apr-18	May-18	Jun-18	Ju	ul-18
Revenue	Unassigned	-	-	-	-	-	\$ 214,603	\$	22
Sales	Unassigned	-	-	-	-	-	\$ 234,138	\$	24
Other Revenue	Unassigned	-	-	-	-	-	\$ -19,534	\$	-1
Interest Income	Unassigned	-	-	-	-	-	-		
Unmapped	Unassigned	-	-	-	-	-	-		
COGS	Unassigned	-	-	-	-	-	\$ 1,234		
Cost of Goods Sold	Unassigned	-	-	-	-	-	\$ 1,234		
Gross Margin \$	Unassigned	-	-	-	-	-	\$ 213,369	\$	22
Gross Margin %	Unassigned	-	-	-	-	-	99%		

#### All Tasks

#### **Module Name**

#### Department Name

Jan 05, 2021

Assigned to: Jim Morrison, Robby Kreiger

Lorem ipsum dolor sit amet, consectetur adipiscing elit, sed do.



Mark Completed

Jan 05, 2021

Assigned to: Jim Morrison, Robby Kreiger

Lorem ipsum dolor sit amet, consectetur adipiscing elit, sed do.



Completed 🕝



#### **Module Name**

#### Department Name

Jan 05, 2021

Assigned to: Jim Morrison, Robby Kreiger

Lorem ipsum dolor sit amet, consectetur adipiscing elit, sed do.



Mark Completed

Go to Task













PLAN ACTIVE Budget\_1 ~











Bookings

Revenue

COGS

Staffing

CpEx

Other

Assets

Liabilities

Equity

Custom

Assumptions

**Drivers** 

Access: Edit V Department

COGS ⊕ ∨ ... <u>II</u> □ 🖸

Account	Department	Jan-18	Feb-18	Mar-18	Apr-18	May-18	Jun-18	Jul-18
Revenue	Unassigned	-	-	-	-	-	\$ 214,603	\$ 22
Sales	Unassigned	-	-	-	-	-	\$ 234,138	\$ 24
Other Revenue	Unassigned	-	-	-	-	-	\$ -19,534	\$ -1
Interest Income	Unassigned	-	-	-	-	-	-	
Unmapped	Unassigned	-	-	-	-	-	-	
COGS	Unassigned	-	-	-	-	-	\$ 1,234	
Cost of Goods Sold	Unassigned	-	-	-	-	-	\$ 1,234	
Gross Margin \$	Unassigned	-	-	-	-	-	\$ 213,369	\$ 22
Gross Margin %	Unassigned	-	-	-	-	-	99%	

#### All Tasks

#### Department Name

Jan 05, 2021

Assigned to: Jim Morrison, Robby Kreiger

Lorem ipsum dolor sit amet, consectetur adipiscing elit, sed do.
















PLAN ACTIVE Budget\_1 v











Bookings

Revenue

COGS

Staffing

CpEx

Other

Assets

Liabilities

Equity

Custom

Assumptions

**Drivers** 

Department	V		Access: Edit	
		_		

COGS ⊕ ∨ ... <u>II</u> □ 🖽

Account	Department	Jan-18	Feb-18	Mar-18	Apr-18	May-18	Jun-18	Jul-18
Revenue	Unassigned	-	-	-	-	-	\$ 214,603	\$ 22
Sales	Unassigned	-	-	-	-	-	\$ 234,138	\$ 24
Other Revenue	Unassigned	-	-	-	-	-	\$ -19,534	\$ -1
Interest Income	Unassigned	-	-	-	-	-	-	
Unmapped	Unassigned	-	-	-	-	-	-	
COGS	Unassigned	-	-	-	-	-	\$ 1,234	
Cost of Goods Sold	Unassigned	-	-	-	-	-	\$ 1,234	
Gross Margin \$	Unassigned	-	-	-	-	-	\$ 213,369	\$ 22
Gross Margin %	Unassigned	-	-	-	-	-	99%	

#### All Tasks

#### Department Name

Jan 05, 2021

Assigned to: Jim Morrison, Robby Kreiger

Lorem ipsum dolor sit amet, consectetur adipiscing elit, sed do.















PLAN ACTIVE Budget\_1 v

All Tasks < Share









**Bookings** 

Revenue

COGS

Staffing

CpEx

Other

Assets

Liabilities

Equity

Custom

Assumptions

**Drivers** 

V Department

COGS ⊕ ∨ ... <u>II</u> □ □

Tasks Completed

Account	Department	Jan-18	Feb-18	Mar-18	Apr-18	May-18	Jun-18	Jul-18	Aug-18	Sep-18	Oct-18	Nov-
Revenue	Unassigned	-	-	-	-	-	\$ 214,603 \$	224,495	\$ 234,386	\$ 255,907	\$ 277,429	\$
Sales	Unassigned	-	-	-	-	-	\$ 234,138 \$	244,030	\$ 253,921	\$ 273,941	\$ 295,463	\$
Other Revenue	Unassigned	-	-	-	-	-	\$ -19,534 \$	-19,534	\$ -19,534	\$ -18,034	\$ -18,034	\$
Interest Income	Unassigned	-	-	-	-	-	-	-	-	-	-	
Unmapped	Unassigned	-	-	-	-	-	-	-	-	-	-	
COGS	Unassigned	-	-	-	-	-	\$ 1,234	-	-	-	-	
Cost of Goods Sold	Unassigned	-	-	-	-	-	\$ 1,234	-	-	-	-	
Gross Margin \$	Unassigned	-	-	-	-	-	\$ 213,369 \$	224,495	\$ 234,386	\$ 255,907	\$ 277,429	\$
Gross Margin %	Unassigned	-	-		-	-	99%	100%	100%	100%	100%	













# Plan Share: Budget\_1



1	_2_	3
Plan Access	Preview	Assign Tasks

#### Who would you like to invite?

Search by username or email address

#### Message

#### What part of the plan do you want to share?

Restrict By Department

#### Select Department(s)

HR, Engineering, Other

#### What access do you want to give?

Edit

O Comment Only















### Plan Share: Budget\_1

Department

COGS ⊕ ∨ ... <u>II</u> □ 🖫









**Bookings** 

Revenue

COGS

Staffing

OpEx

Other

Assets

Equity

Liabilities

Custom

Assumptions

**Drivers** 





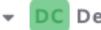
10

Account	Department	Jan-18	Feb-18	Mar-18	Apr-18	May-18	Jun-18	Jul-18	Aug-18	Sep-18	Oct-18	Nov
Revenue	Unassigned	-	-	-	-	-	\$ 214,603	\$ 224,495	\$ 234,386	\$ 255,907 \$	277,429	\$
Sales	Unassigned	-	-	-	-	-	\$ 234,138	\$ 244,030	\$ 253,921	\$ 273,941 \$	295,463	\$
Other Revenue	Unassigned	-	-	-	-	-	\$ -19,534	\$ -19,534	\$ -19,534	\$ -18,034 \$	-18,034	\$
Interest Income	Unassigned	-	-	-	-	-	-	-	-	-	-	
Unmapped	Unassigned	-	-	-	-	-	-	-	-	-	-	
COGS	Unassigned	-	-	-	-	-	\$ 1,234	-	-	-	-	
Cost of Goods Sold	Unassigned	-	-	-	-	-	\$ 1,234	-	-	-	-	
Gross Margin \$	Unassigned	-	-	-	-	-	\$ 213,369	\$ 224,495	\$ 234,386	\$ 255,907 \$	277,429	\$
Gross Margin %	Unassigned	-	-	-	-	-	99%	100%	100%	100%	100%	











10

Assign Task

Cancel



### Plan Share: Budget\_1





Customers

**Bookings** 

Revenue

COGS

Staffing

OpEx

Other

Assets

Liabilities

Equity

Custom

Assumptions

**Drivers** 





COGS ⊕ ∨ ... <u>II</u> □ □

Account	Department	Jan-18	Feb-18	Mar-18	Apr-18	May-18	Jun-18	Jul-18	Edit Owner
Revenue	Unassigned	-	-	-	-	-	\$ 214,603	\$ 224,495	Select Owner(s)
Sales	Unassigned	-	-	-	-	-	\$ 234,138	\$ 244,030	
Other Revenue	Unassigned	-	-	-	-	-	\$ -19,534	\$ -19,534	V
Interest Income	Unassigned	-	-	-	-	-	-	-	Description
Unmapped	Unassigned	-	-	-	-	-	-	-	Aug 20, 2020  @Jim Morrison
COGS	Unassigned	-	-	-	-	-	\$ 1,234	-	Lorem ipsum dolor sit amet, consectetur adipiscing.
Cost of Goods Sold	Unassigned	-	-	-	-	-	\$ 1,234	-	
Gross Margin \$	Unassigned	-	-	-	-	-	\$ 213,369	\$ 224,495	Update Task
Gross Margin %	Unassigned	-	-	-	-	-	99%	100%	

